

# Technical Handbook Hairdressing

Richard Howell World Skills UK Hairdressing Competition Manager



07771 607446



richard.howell@loreal.com

In partnership with





# **Contents:**

Hairdressing Competitions Sponsors	Page 3
World Skills UK Competitions Time Line	Page 4
Hairdressing Overview	Page 4
Hairdressing Career Pathway	Page 5
WorldSkills UK Registration	Page 6
Pre-competition Activity	Page 6
WorldSkills UK Hairdressing Competition Structure	Page 6
Specification of the Tasks Practical	Page 10
WorldSkills UK Hairdressing Competitions: Task Overview	Page 10
World Skills UK Hairdressing – Stage 1 Photographic Assessment & Marking	Page 12
World Skills UK Hairdressing – Stage 2 National Qualifiers	Page 14
WorldSkills UK National Qualifiers (Practical) what to expect	Page 17
WorldSkills UK National Qualifiers (Digital) what to expect	Page 17
WorldSkills UK Live Hairdressing National Final Marking and Assessment	Page 18
WorldSkills UK Live National Final what to expect	Page 20
Training for WorldSkills UK Live National Final	Page 20
Digital Resources	Page 21
Photos – Top Tips	Page 25
Judges Top Tips	Page 30
Competition Rules – Stage 2 National Qualifier Regional Heats	Page 31
Competition Rules – Stage 3 National Final	Page 32
Beyond WorldSkills UK Live National Finals	Page 33
Contact Details	Page 34
Data Privacy Policy	Page 35





We would like to thank all of our industry leading sponsors that are passionate about finding the top talented apprentices and make this competition possible:





The WorldSkills UK Hairdressing competition is managed by L'Oreal Professionnel









World Skills UK Competition Timeline				
28 <sup>th</sup> Feb 2022 – 1 <sup>st</sup> April 2022		April 2022	June 2022	
Registration enter your students and learners into competitions		Passive stage the first stage of competition is a remote or online test	National Qualifiers competitors take part in regional qualifying heats	
July 2022	August – October 2022	November 2022	December 2022	
Announcement of finalists scores are quality assured and Finalists are announced	Training and Development preparing and practicing to compete in the National Finals	National Finals  The top 8 competitors from the  UK will be invited to compete  over 3 days	Squad UK those who are age eligible and have achieved the benchmark score will be invited to opt into Squad UK 12 months later, at the start of the WorldSkills Lyon 2024 journey	

# **Hairdressing Overview:**

Hairdressing is one of the largest careers within the Beauty & Fashion industry.

Hairdressing includes a wide range of technical, artistic, and interpersonal skills, you should have high standards, and be able to demonstrate your problem solving abilities.

The WorldSkills UK/ Hairdressing competitions provide the opportunity for Apprentice Hairdressers to demonstrate the technical skills required to be a successful Hairdresser.

Competitors are required to work on a various tasks, which will test the skills and abilities of a commercial Hairdresser

This guide will provide you with a clear path to follow, from the initial registration to the National finals and beyond.





# **Career Pathway:**

# What is the job role?

As a Hairdresser. You will be responsible for:

Cutting

Styling

Colouring

Perming

Barbering

Consultations & Advice

Homecare advice

As a Hairdresser, you will need to demonstrate excellent practical skills, the ability to work quickly with attention to detail, the ability to work without supervision, good communication skills, the ability to follow written and verbal instructions.

# Other Careers in Hairdressing

Your Hairdressing career is not limited to just working in a salon, other careers in Hairdressing may include:

Colour Specialist
Cutting / Styling Specialist
Session Stylist / Freelance
Film & TV / Theater
Education
Sales

#### **Qualifications**

You will initially be trained in Hairdressing Level 1 & 2 and then progress to Hairdressing Level 3 Other professional Qualifications will be undertaken throughout your Career to maintain & develop your skills

# Working hours and salary

Most Hairdressers work 40 hours a week, from Monday to Saturday.

Being a Hairdresser can be physically demanding as you will be on your feet all day, and it is important to look after your posture and Hands.

As an apprentice you may expect to earn between £7,000 - £13,000 depending on your age and stage of training.

Once you are qualified the average Hairdressing salary in United Kingdom is £25,000 per year or £12.82 per hour.

Entry level positions start at £16,400per year while most experienced workers make up to £78.975 per year.

(Average salary's taken from <a href="https://neuvoo.co.uk/salary/?job=Hairdresser">https://neuvoo.co.uk/salary/?job=Hairdresser</a>)





#### **Registration:**

For information and resources, including how to register, competition rules, and the steps to competing, Visit:

https://www.worldskillsuk.org/skills/national-competitions/

# **Pre-competition Activity:**

Pre-competition is devised so that competitors Can familiarize themselves with competition style activities even if you have a fellow student to judge a completed work task during a practical session at college/training provider.

It also helps you to familiarize yourself with current industry processes and procedures for completing a range of tasks you may need to complete.

For information and resources, including a detailed Pre-Competition Activity Pack Please Email:

Richard.howell@loreal.com

#### **Competition Structure:**

# **Registration:**

You will be required to Register to enter the World Skills UK Hairdressing Competition

Only work submitted from registered competitors will be judged

Registration in open from 28<sup>th</sup> Feb 2022 – 1<sup>st</sup> April 2022

Registration via www.worldskillsuk.org

# **Stage 1 – Passive Stage**

# **Test A – Photographic Submission**

You will be required to produce a Piece of work in line with the Test A brief. (see pg xx)

You will be required to submit 4 Photographs of your work / Front / Back / Left / Right Please ensure that you submit ALL 4 PHOTOGRAPHS as missing images will affect your score

All photographs must be submitted by 8th April 2022

Your Photographs should be sent to Richard Howell via Whatsapp ( 07771 607446 ) or via email - richard.howell@loreal.com

More advice on the best way to Photograph and submit your work is detailed further on in this Handbook

Any photographs submitted by any student who are NOT Registered will Not be judged

All competitors who score 60% or higher will be invited to attend a Live competition Heat:





2022 live heats will take place from the end of May – June, and will be in the following regions

26th May 2022 - Northern Irish region - NWRC, Londonderry

6th June 2022 - Scottish region - Glasgow College, Glasgow

7th June 2022 - North East region - Newcastle College, Newcastle - upon - Tyne

13th June 2022 - North West / North Wales region - Coleg Cambria, Wrexham

14th June 2022 - Midlands region - Kidderminster College, Kidderminster

20th June 2022 - Southern region - Highbury College, Portsmouth

21st June 2022 - South west / South Wales region - Weston College , Weston-Super-Mare

When submitting your work please indicate your preferred region ( please note we CAN NOT guarantee your preferred region but will endeavor to allocate as close as possible)

# Stage 2 - National Qualifiers: Plan A

In 2022 we aim to conduct the national qualifiers at LIVE regional heats, however, if COVID restrictions are issued then we will conduct the National Qualifiers as a remote competition.

Ensure you're ready to compete in your National Qualifiers by studying the National Qualifier Brief. The National Qualifier consists of 3 tasks

# **Test A - Photographic Submission**

Test A will be your Stage 1 passive stage submission – you WILL NOT need to recreate your work Your score for the passive entry will be carried over and become part of your overall score for the National Qualifier

# **Test B – Live Competition**

You will be allocated to one of the regional heats (as stated above)

You will be required to produce a Piece of work in line with the Test B brief. (see pg xx)

# **Test C – Live Competition**

You will be allocated to one of the regional heats (as stated above)

You will be required to produce a Piece of work in line with the Test C brief. (See pg xx)





# Stage 2 - National Qualifiers - Plan B

Should we NOT be able to run the regional heats, then we will revert to plan B, whis will be a remote competition

These will take place on the day of your allocated heat, but you will undertake your work from your own college / training academy or salon

Your College / Training Academy or Salon will need to Stream a Live Video of you working via Microsoft Teams

Upon completion of your work You will be required to submit 4 Photographs of your completed look for each test from all 4 aspects / Front / Back / Left / Right

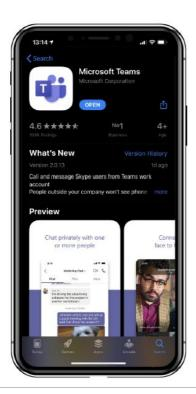
These Photographs would then need to be sent to Richard Howell via Whatsapp ( 07771 607446 ) for judging

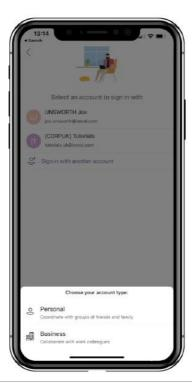
Microsoft Teams is Free to download

# YOU NEED TO DOWNLOAD THE TEAMS APP FROM THE APP STORE / GOOGLE PLAY

You will need to create a free Microsoft Teams account to be able to join meetings

Use the same email address for your Teams account that L'Oréal will be using to invite you to meetings (this may be the email address for your salon, for example)

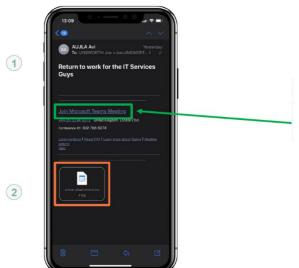












Before your chosen National Qualifier,
you will receive an Email with the Joining link for the
day & time of your competition
Please follow the link in the email to
access your Session

# Stage 3 - WorldSkills UK Live Final - Plan A

The Top 8 highest scoring competitors across each National Qualifiers will be invited to compete at the finals – this is planned to take place at a WorldSkills UK Live in November hosted at a host center in the UK

You will be required to Attend all 4 days at the WorldSkills UK Live Final and will be expected to stay away from home ( hotels will be provided )

Ensure you're ready to compete in your WorldSkills UK Live Final by studying the Final Brief. This outlines the type of tasks you will be expected to carry out.

You be required to complete 6 Tests over 3 days (see pg xx)

Ask your lecturer/employer for help in any areas where you feel you could improve and try to gain practical experience in all the task areas of the competition.

Please ensure that you attend and complete all Pre final training arranged by L'Oreal Professionnel (budget depending) and virtual online training.





Specification of the Practical Tasks:					
Tasks will	Tasks will be designed to test the competitors technical ability to:				
□ Cι	rt Hair – Ladies & Gents				
	lour Hair				
□ St	yle Hair				
□ Fc	llow correct procedures				
$\square$ W	ork efficiently				
□ De	monstrate sustainability by using products commercially				
□ Ef	iciently adhere to timings				
□ Fo	llow technical procedures				
□ Fo	llowing manufacturer's guidelines and instructions				
□ Ca	arry out consultations				
	curately use apply and time Chemical services				
	here to Health & Safety Procedures				

# **Test Project Overview: Passive Stage**

TEST	DESCRIPTION	DURATION	TUITION CLEAN HEAD	UP MARK VALUE
A	Ladies Long Hair Styling - Up Style	Photographic Submission	TH1137 or TH1136	100 Marks

# <u>NB</u>

You will be required to produce your looks on a Tuition Head that is 100% Human Hair

We recommend the Official World Skills UK Tuition Head: TH1137 or TH1136

World Skills UK Tuition Heads are to be purchased from Banbury Postiche - www.banburypostiche.co.uk

To qualify to be invited to compete at the Stage 2 – National Qualifier heats, you must reach a minimum of 60%

We will invite a maximum of 20 competitors to compete at each of the Stage 2 – National Qualifier herats

The score from the passive will be rolled over and will form part of your total score for the National Qualifier





# **Test Project Overview: National Qualifiers**

TEST	DESCRIPTION	DURATION	TUITION HEAD	CLEAN UP	MARK VALUE
A	Ladies Long Hair Styling - Up Style	Passive Submission Entry	TH1137 or TH1136		25 Marks
В	Ladies Long Hair Styling - Down Style  Commercial style with Wave & Movement	1 Hour Live Test	TH1137 or TH1136	5 Minutes Cleaning Both Work Station & Work Area	25 Marks
С	Ladies Commercial Cut, Colour & Style – from Photographic Inspiration	3 HOURS	TH1137 or TH1136	5 Minutes Cleaning Both Work Station & Work Area	50 Marks
	Total				100

# NB

You will be required to produce your looks on an Official World Skills UK Tuition Head: TH1137 or TH1136

World Skills UK Tuition Heads are to be purchased from Banbury Postiche - www.banburypostiche.co.uk

The **SAME** Tuition Head will be used for ALL 3 Tests





# **Test Project Overview: National Final**

TEST	DESCRIPTION	DURATION	TUITION HEAD / LIVE MODEL	CLEAN UP	MARK VALUE
A	Ladies Corrective Balayage & Hairstyle	2 HOURS & 30 MINUTES	TH1145	5 Minutes Cleaning Both Work Station & Work Area	15 Marks
В	Ladies Bridal Style – With Ornamentation	2 HOURS & 30 MINUTES	TH1145	5 Minutes Cleaning Both Work Station & Work Area	15 Marks
С	Gents Commercial Barbering with Taper	1 HOUR	TH1155	5 Minutes Cleaning Both Work Station & Work Area	15 Marks
D	Ladies Commercial Cut, Colour & Style – Moodboard Inspiration & Chosen Colour	3 HOURS	TH1145	5 Minutes Cleaning Both Work Station & Work Area	20 Marks
E	Ladies Commercial Cut, Colour & Style – from Photographic Inspiration	3 HOURS	TH1137	5 Minutes Cleaning Both Work Station & Work Area	20 Marks
F	Ladies Creative Styling Incorporating Natural Curl	1 Hour & 30 Minutes		5 Minutes Cleaning Both Work Station & Work Area	15 Marks
	Total				100

# **NB**

All Tuition Heads are kindly donated for All Competitors at the final by Banbury Postiche

#### NO OTHER TUITION HEADS WILL BE ALLOWED AT THE FINAL

Should you wish to order any extra Tuition Heads for practice they are available via Banbury Postiche -

# www.banburypostiche.co.uk

You will be supplied with 2 x TH1145 Tuition Heads for use during Modules A, B & D

You will be supplied with 1 x TH1155 Tuition Heads for use during Module C

You will be supplied with 1 x TH1137 Tuition Heads for use during Module E

You will be supplied with 1 x THxxxx Tuition Heads for use during Module F

NB - You will use the SAME TH1145 Tuition Head for Modules A, & B

Module D will be undertaken on a Separate TH1145 Tuition Head

You will be supplied with a Tripod to use throughout the competition





# **Test Project Overview:**

# **Stage 1 – Passive Stage - Hairdressing**

# Test A – Ladies Long Hair Styling – Up Style

The Competitor should create a commercial Ladies Up Style that represents the current fashion trend

You will have complete freedom when creating The Hairstyle and can be -

- o Red carpet / Glamour / Prom Style
- o Editorial
- o Catwalk / Session Look
- With or without Ornamentation

The competitor may use Ornamentation to compliment their look, this is not compulsory, and any Ornamentation used will NOT be independently judged

# **Test Project Overview:**

# **National Qualifiers - Hairdressing**

# Test A - Ladies Long Hair Styling - Up Style

Test A will be your Stage 1 passive stage submission – you WILL NOT need to recreate your work Your score for the passive entry will be carried over and become part of your overall score for the National Qualifier

# Test B – Ladies Long Hair Styling – Down Style with Wave & Movement

The Competitor should create a commercial Ladies Long Hairstyle that shows wave / curl & movement

- The finished look must be BELOW SHOULDER LENGTH.
- No more than 25% of the hair may be pinned up (i.e a slide, or bobby pin / grip) if desired

# Test C – Ladies Commercial Cut Colour & Style : From Moodboard Inspiration

The Competitor will be required to create a commercial Ladies Cut, Colour, & finished style, that is influenced by a Moodboard, which you will receive at the beginning of the test, that will contain a range of images which represent the influence for the Cut & Style ( you will have free choice of Colour )





# Marking and Assessment (Passive Entry & National Qualifier):

The competition consists of 3 Tests, designed to reflect a wide range of Skills and knowledge of Hairdressers working towards, or at, Level 2 & level 3 Hairdressing qualifications.

Competitors will be expected to demonstrate their skills in Ladies Cutting, Colouring & Styling

All of the Hairdressing Competitions are judged by a panel of experts drawn from industry, colleges and training providers. The judges' decisions will be independently moderated and quality assured before results are confirmed. The judges will be briefed on assessment procedures prior to the competition.

Judges are looking for technical competency but are also briefed to look for excellence amongst competitors. Judges will therefore take into account skills such as:

- Cutting: Shape/ Balance / Creativity / Attention to detail
- Colour: Application / Creativity / Placement / Colour Choice / Result
- Styling: Shape / Balance / Cleanliness of finish / product Choice / Product use
- Comply with H&S legislation

All task marking is based on agreed criteria.

#### Test A - Ladies Long Hair Styling - Up Style

Total 25 Marks (25%)

Hairstyle 20%Styling 5%

#### Test B- Ladies Long Hair Styling - Down Style with Wave And Movement

Total = 25 Marks (25%)

Hairstyle 20%Styling 5%

# Test C – Ladies Commercial Cut & Colour – From Moodboard Inspiration

Total 50 Marks ( 50% )

Cut 20%
Colour 20%
Styling 8%
Reflection of Moodboard 2%

The Tests will be, assessed and marked independently and in accordance with the general and specific competition rules.





The combined results of all 3 Tests will determine the final score for each competitor.

All aspects of the Test will be marked in accordance to the following scale

- 1-Fail / The client would most likely not pay for the service and / or is likely to complain
- 2-Pass / the client WOULD pay for the service, however may not rebook or return to the stylist / salon
- 3-Credit / The client WOULD pay and rebook for future services
- 4-Distinction / The client WOULD pay & Rebook, and is also likely to give positive reviews on social media & promote the stylist / salon to others

Moderation of the marks will be undertaken once the judging of the test has been completed.

There will be no more than 1-point difference between the Judges Marks and if changes are to be made it will be the Moderators decision to the outcome of any changes.

The Moderators decision is final





# **Test Project Overview:**

# **National Final - Hairdressing**

# Test A – Ladies Corrective Balayage and Hairstyle

The Competitor will be required to produce a Ladies Commercial Colour Conversion & Hairstyle.

You will be given a Photograph of the inspiration for the Colour & Styling wishes at the beginning of the test

You will need to demonstrate to the Judges, your knowledge of the colour range that you are using through questioning

At the end of the Test- you will have 5 minutes, to use your phone and photograph, Edit and load the photograph onto Instagram.

During this time, you must choose the best photo, which highlights and showcases your work. This can be from any angle.

# Test B – Ladies Bridal Style with Colour & Ornamentation

The Competitor will be required to produce a Ladies Bridal Style that reflect current Bridal Trends, You will be, supplied, with the required Ornamentation that **MUST** be used.

You will need to demonstrate to the Judges, your knowledge of the colour range that you are using through questioning

At the end of the test- you will have 5 minutes, to use your phone and photograph, Edit and load the photograph onto Instagram.

In this time, you must choose the best photo, which highlights and showcases your work. This can be from any angle

# **Test C - Gents Commercial Barbering with Taper**

The Competitors should create a Gent's Commercial cut, with a traditional Taper, which reflects the current fashion trend in the Male Market

At the end of the test- you will have 5 minutes, to use your phone and photograph, Edit and load the photograph onto Instagram.

In this time, you must choose the best photo, which highlights and showcases your work. This can be from any angle





# Test D – Ladies Commercial Cut Colour & Style: From Mood-board Inspiration

The Competitor will be required to create a commercial Ladies Cut, Colour, & finished style, that is influenced by Mood-board that will contain a range of images which represent the influence for the Cut & Style

You will need to demonstrate to the Judges, your knowledge of the colour range that you are using through questioning

At the end of the test- you will have 5 minutes, to use your phone and photograph, Edit and load the photograph onto Instagram.

In this time, you must choose the best photo, which highlights and showcases your work. This can be from any angle

# Test E – Ladies Commercial Cut Colour & Style: From Photographic Desired Image

The Competitor will be required to create a commercial Ladies Cut, Colour, & finished style, that clearly represents the given Desired Image in all areas (Cut, Colour & Style)

You will need to demonstrate to the Judges, your knowledge of the colour range that you are using through questioning

At the end of the test- you will have 5 minutes, to use your phone and photograph, Edit and load the photograph onto Instagram.

In this time, you must choose the best photo, which highlights and showcases your work. This can be from any angle

# Test F - Ladies creative styling incorporating braiding & natural curl

This is a styling only test

The Competitor will be required to produce a creative style on curly hair that embraces and includes the natural curl

At the end of the test- you will have 5 minutes, to use your phone and photograph, Edit and load the photograph onto Instagram.

In this time, you must choose the best photo, which highlights and showcases your work. This can be from any angle





# **Marking and Assessment (National Final):**

The Stage 3 competition consists of 6 Tests, designed to reflect a wide range of Skills and knowledge of Hairdressers working towards, or at, Level 2 & level 3 Hairdressing qualifications as well as Barbering.

Competitors will be expected to demonstrate their skills in Ladies Cutting, Colouring & Styling and Mens Cutting and Styling

All of the Hairdressing Competitions are judged by a panel of experts drawn from industry, colleges and training providers. The judges' decisions will be independently moderated and quality assured before results are confirmed. The judges will be briefed on assessment procedures prior to the competition.

Judges are looking for technical competency but are also briefed to look for excellence amongst competitors. Judges will therefore take into account skills such as:

- Cutting: Shape/ Balance / Creativity / Attention to detail
- Colour : Application / Creativity / Placement / Colour Choice / Result
- Styling: Shape / Balance / Cleanliness of finish / product Choice / Product use
- Comply with H&S legislation

All task marking is based on agreed criteria.

#### Test A – Ladies Corrective Balayage & Hairstyle

Total = 15 Marks ( 15% )

Colour 10%Hairstyle 5%Styling 5%

# Test B – Ladies Bridal Style with Colour & Ornamentation

Total 15 Marks (15%)

Hairstyle 10%
Colour 5%
Ornamentation 2%
Styling 3%

#### Test C – Gents Commercial Barbering with Taper

Total 15 Marks ( 15% )

Cut 6%Taper 6%Styling 4%





# **Test D – Ladies Commercial Cut & Colour – From Moodboard Inspiration** Total 20 Marks ( 20% )

Cut 7%
Colour 7%
Styling 4%
Reflection of Moodboard 2%

# **Test E – Ladies Commercial Cut & Colour – From Photographic Desired Image** Total 20 Marks ( 20% )

Cut 7%
Colour 7%
Styling 4%
Reflection of Photograph 2%

# **Test F – Ladies creative styling incorporating braiding & natural curl** Total 15 Marks (15%)

Cut 6%Taper 6%Styling 4%

The Tests will be, assessed and marked independently and in accordance with the general and specific competition rules.

The combined results of all 3 Tests will determine the final score for each competitor.

All aspects of the Test will be marked in accordance to the following scale

- 1 Fail / The client would most likely not pay for the service and / or is likely to complain
  - 2-Pass / the client WOULD pay for the service, however may not rebook or return to the stylist / salon
  - 3-Credit / The client WOULD pay and rebook for future services
  - 4-Distinction / The client WOULD pay & Rebook, and is also likely to give positive reviews on social media & promote the stylist / salon to others

Moderation of the marks will be undertaken once the judging of the test has been completed.

There will be no more than 1-point difference between the Judges Marks and if changes are to be made it will be the Moderators decision to the outcome of any changes.

The Moderators decision is final





# **National Finals What to expect:**

The competitors are required to complete all 5 tests above over 3 Days (Thursday, Friday & Saturday) of competition.

You will be required to stay away from Home for 4 Nights for the Duration of the Competition (Wednesday, Thursday, Friday & Saturday)

Hotel rooms will be provided for you, you will be expected to share rooms with you fellow competitors, Single rooms will only be available in Exceptional Circumstances

The duration of each test will vary according to the complexity of the test, during which time you will be required to demonstrate industry recognized techniques and procedures covering a wide range of Hairdressing Skills that represent current trends

The competitors will need to demonstrate knowledge of the products and equipment used in these processes and be able to follow the correct Manufacturer's instructions and industry recognized processes for each task.

**ALL** Products (Colour / Styling & Backwash) will be supplied By L'Oreal Professionnel, and these will be the **ONLY** products you will be allowed to use

You will need to attend a familiarization session on the Wednesday afternoon to allow you to become acquainted with the competition area, materials and equipment you will use during the competition and the tasks to be completed.

Use this time to ensure you are confident with everything that is expected of you especially in the use and application of all the products you will be expected to use.





# **Training for the National Finals:**

As L'Oreal Professionnel products are the ONLY products that you will be allowed to use during the finals, it is your responsibility to be 100% familiar with the manufacturers instructions related to the use of these products.

Below is a list of Complimentary training and education available from L'Oreal to enable you to develop your skills and knowledge

L'Oreal Professionnel will invite the finalists to a bootcamp training event and Barbering Session\*

These will be excellent opportunity for all competitors to boost their confidence and developing their skills in a safe environment, while replicating the competition tasks and expectations.

The Training will cover:

- Back to Basics
- Advanced Razor Work
- Advanced Clipper Work
- Advanced Barbering Techniques
- Open forum

\*Live training events are dependent on funding/budget\*





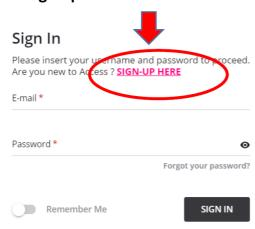
# **Digital Resources:**

Webinars / E-Learning modules / Videos are available through - www.Uk.lorealaccess.com

To access this education content, all users MUST be registered on <a href="www.uk.lorealaccess.com">www.uk.lorealaccess.com</a>, this Education portal is **FREE** to register

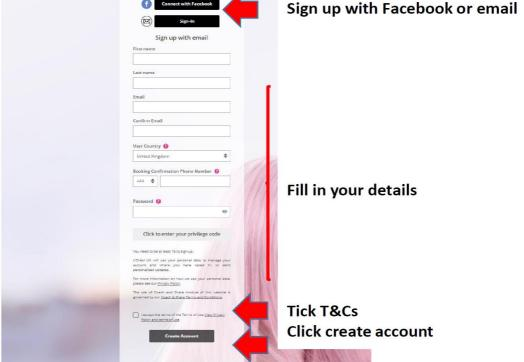
> **Sign up for Access** uk.lorealaccess.com

# 1. Click sign up here





2. Sign up with Facebook or email Sign up with email







# Webinars

All of the webinars are Live sessions ( not recorded ), and are suitable for both Lecturers and Students

The webinar sessions are running every month, each webinar will be a different subject.

#### To enrol for the webinars

- Search for :- College Edit / Academy Live / Snackable sessions
- All available sessions will be visible upon search
- Choose the desired webinar/s,
- Choose the desired Date, Click Enrol
- An email will be sent approx. 1 Hour before the webinar with the Joining Link (through Microsoft Teams)

# E-Learnings & Tutorial Videos

#### Intro to Colour Keys 1 E-Learning

https://uk.lorealaccess.com/learn/course/internal/view/elearning/203/intro-to-colour-keys-1-e-learning

#### Intro to Colour Keys 2 E-Learning

https://uk.lorealaccess.com/learn/course/internal/view/elearning/200/intro-to-colour-keys-2-e-learning

#### **Colour Essentials Permanent Colour E-Learning**

https://uk.lorealaccess.com/learn/course/internal/view/elearning/6821/colour-essentials-permanent-colour

#### Colour Essentials Blond Studio E-Learning

https://uk.lorealaccess.com/learn/course/internal/view/elearning/6818/colour-essentials-blond-studio

#### Colour Essentials Tone on Tone & Semi Permanent E-Learning

https://uk.lorealaccess.com/learn/course/internal/view/elearning/6822/colour-essentials-tone-on-tone-semi-permanent

#### Colour Essentials Health & Safety E-Learning

https://uk.lorealaccess.com/learn/course/internal/view/elearning/6825/colour-essentials-health-safety

#### Texture Essetntials Curl & Smooth E-Learning

https://uk.lorealaccess.com/learn/course/internal/view/elearning/9680/texture-essentials-curl-smooth

#### Steampod E-Learning

https://uk.lorealaccess.com/learn/course/internal/view/elearning/9809/steampod





#### Styling Essentials E-Learning

https://uk.lorealaccess.com/learn/course/internal/view/elearning/2883/styling-essentials-e-learning

#### Care Essentials E-Learning

https://uk.lorealaccess.com/learn/course/internal/view/elearning/2227/care-essentials-e-learning

#### Numbering System E-Learning

https://uk.lorealaccess.com/learn/course/internal/view/elearning/24949/numbering-system-e-learning

#### Style my Hair Pro

https://uk.lorealaccess.com/learn/course/internal/view/elearning/21750/style-my-hair-pro-e-learning

#### Virtual Consultations

https://uk.lorealaccess.com/learn/course/internal/view/elearning/18298/back-to-salon-virtual-consultation

#### Introduction to Face Shapes & Haircuts

https://uk.lorealaccess.com/learn/course/internal/view/elearning/15963/introduction-to-face-shapes-and-haircuts

#### How to do a One Length Haircut

https://uk.lorealaccess.com/learn/course/internal/view/elearning/15954/how-to-do-a-one-length-haircut

#### How to do a Long Layered Haircut

https://uk.lorealaccess.com/learn/course/internal/view/elearning/15960/how-to-do-long-layered-haircut

#### How to do a Round Layered Haircut

https://uk.lorealaccess.com/learn/course/internal/view/elearning/15892/how-to-do-a-round-layer-haircut

#### How to do a Graduated Bob

https://uk.lorealaccess.com/learn/course/internal/view/elearning/15864/how-to-do-a-graduated-bob-haircut

# Styling Series with Adam Reed – Tutorial Videos

#### Preparation for Styling

https://uk.lorealaccess.com/learn/course/internal/view/elearning/11226/preparation-for-styling-with-adam-reed

#### **Blow drying Fundamentals**

https://uk.lorealaccess.com/learn/course/internal/view/elearning/11225/blow-dry-fundamentals-with-adam-reed

#### Blow Dry vs Iron Straighten

https://uk.lorealaccess.com/learn/course/internal/view/elearning/11224/blow-dry-vs-iron-straighten-with-adamreed

#### **Tonging Fundamentals**

https://uk.lorealaccess.com/learn/course/internal/view/elearning/11223/tonging-fundamentals-with-adam-reed

#### Pony Tail Fundamentals

https://uk.lorealaccess.com/learn/course/internal/view/elearning/11222/ponytail-fundamentals-with-adam-reed





# Pointers for getting started with Braiding

https://uk.lorealaccess.com/learn/course/internal/view/elearning/15839/adam-reed-pointers-for-getting-startedwith-braiding

#### Dressing a French Braid

https://uk.lorealaccess.com/learn/course/internal/view/elearning/10934/dressing-a-french-braid-with-adam-reed

#### How to Create a Modern Marcel Wave

https://uk.lorealaccess.com/learn/course/internal/view/elearning/10986/adam-reed-how-to-create-a-modern-marcel-wave

#### **Hollywood Waves Hints & Tips**

https://uk.lorealaccess.com/learn/course/internal/view/elearning/10932/hollywood-waves-finishing-tips-withadam-reed

#### Chingnon Fundamentals

https://uk.lorealaccess.com/learn/course/internal/view/elearning/10931/chiqnon-fundamentals-with-adam-reed

#### **Photo Finish Tips**

https://uk.lorealaccess.com/learn/course/internal/view/elearning/10933/photo-finish-tips-with-adam-reed-percyreed





# **Top Tips for Photos:**

Don't commit to just your first shot, take plenty of photos of your work at all angles, and choose the best shot that represents your work the best

Lighting – use a ring light to illuminate your work, but check for shine lines or shadows,

Experiment with the light at different angles to get the best lighting,

if you can use 2 Ring lights at different positions, this will eliminate shadows that can distract from your work





Ensure that the lighting is Consistent on all 4 Photos









In these images, the lighting is different, and therefore the colour results look uneven









In these images, the lighting is More uniform, allowing the colour results to look more consistant

Models – If choosing to use a LIVE Model consider the following

Does she have the right hair for the style you wish to create i.e is it too fine / thick etc Condition – good condition hair will always look better

Make up — it is not a Beauty Competition, but Live Models look better photographed with Make up Clothing — try to get the clothing to enhance / compliment your look

**Background** – try and use a plain background that highlights your work the best,

If the hair colour is light, maybe use a darker background that allows the colour and shape to be Highlighted

If the Hair colour is dark, try using a lighter background



The hair is dark, and the Background is light, this really shows the colour and shape of the hair



The hair is dark and the Background Dark and Cluttered, the colour and shape is lost





# Angles - Ensure that you submit ALL 4 Angles of your work (Front / Back/Left / Right)





Front - The head is angled down so is not giving a good view if the front of the style





Back - This is taken too high and is showing more the top of the head, not the back of the style, plus there is something in the shot at the bottom





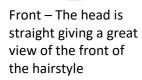
Left – this is not a true left shot, it is angled to the side, it's a nice shot but not a true Left side Shot






Right – this is not a true Right shot, it is angled to the side, it's a nice shot but not a true Right side Shot









base line of the

Haircut

Left - This is a True Left Hand Shot, where the head is looking to the side, allowing a true view of the Left hand side of the haircut









Right - This is a True Right Hand Shot, where the head is looking to the side, allowing a true view of the Right hand side of the haircut





**Quality** – Ensure that the photos submitted are of a high Quality Resolution, These can be JPEG or as a High Res PDF File, if the photos are too small in file size, the quality of the work can not be judges effectively









The quality of these images are of a High Resolution, this enables the shape and balance of the Haircut to be evaluated effectively

The styling is clear and the colour is sharp and crisp

The quality of these images allows the judges to see clearly the quality of the work and therefore allows Judging to be effective







The quality of these images are of a Low Resolution, this Resulted in a smaller image being submitted, and therefore when blown up for judging resulted in a Blurry image.

This does NOT show the quality of work to its best
The shape and balance of the Haircut can NOT be evaluated effectively
The styling is Not clear and the colours do NOT show Clarity or definition

The quality of these images DOES NOT enable the judges to see clearly the quality of the work and therefore allows Judging to be less effective





# **Judges Top Tips:**

#### Preparation and Practice

A successful competitor you need to be confident, calm and self-assured when competing. Prepare by practicing your skills and techniques to ensure you get the required standard/results you want without any surprises.

Attention to Detail

#### • Time Management

Learn to manage your time effectively when completing tasks by working smart .

The tasks have allocated times, so practice working to time and under pressure to perfect your timing. If you run out of time in the competition you will lose marks.

#### Planning

Make your own plans for how to complete each task, work methodically and even write it down to help you prepare.

#### Organised

Make sure you are organised, make sure all stages of a task are completed.

Organise all of your equipment and materials for the task.

#### Health & Safety

In any environment Health & Safety is very important, make sure you use the appropriate PPE for the task and work safely.

## • Clean and Tidy

Keep your working area tidy as you can be more efficient in a tidy work area. Make sure that when you present your work to the judges it is clean and ready for final judging.

#### Understanding

Read the task brief thoroughly and make sure you understand what you need to do.

Do not be afraid to ask questions, remember there is only one silly question.....the one you don't ask!

#### Don't Worry

If a part of a task hasn't gone as well as you might have wanted don't worry or dwell on it, just draw a line under that and get on with the next task. Always focus on the marks you can gain not what you might have lost.

#### Enjoy

To get to the WorldSkills UK National Qualifiers or the WorldSkills UK Live National Finals is in its self a massive achievement that you should be extremely proud of! Make the most of the whole WorldSkills UK/IMI Skills Competitions process and enjoy it!





# Competition Rules: Stage 2 - National Qualifiers (Regional Heats)

Conduct for competitors during live competitions:

- It is the competitor's responsibility to arrive on time for your allocated Regional Heat, late arrivals may be excluded from the competition.
- Competitors will start and finish tasks as instructed by the judges or Competition team
- You will need to bring with you :

Tools & Equipment,

All Products (Colour & Styling)

Specified Tuition Heads (as stated in the competition Brief)

Tripod

PPE (Aprons)

• The Host Venue / Competition organizer will provide

**Backwash Products** 

PPE (Gloves & Spare Aprons)

Workstations

**Trollys** 

Mirrors

Power

NB – Cutting stools WILL NOT be provided or available

- Any competitor who wishes to leave the area during the competition must seek the permission of the competition organizers or lead judge.
- Dress Code All Black (T-Shirt / Shirt / Jeans / Trousers / Leggings ) NO RIPPED JEANS or Organization Logos
- Foot ware Competitors MUST wear low healed, closed toed shoes ( No Trainers )
- If there is a power stoppage, breakdown of machinery or accident, the competitors must act according to the instructions of the competition organizers.
- Competitors are expected to comply with all rules and regulations.





# Competition Rules: Stage 3 - National Final – World Skills UK Live

Conduct for competitors during the Live Final:

- It is the competitor's responsibility to arrive on time, every day, at the competition area, late arrivals may be excluded from the competition.
- It is the competitors responsibility to attend, with their Tutor, the Familiarization session (Wednesday Afternoon), failure to attend this session may result in disqualification from the competition.
- It is the competitors responsibility to ensure that they have All of their tools and equipment available for PAT
   Testing during the Wednesdays Familiarization session
- Competitors will start and finish tasks as instructed by the judges or Competition team.
- You will need to bring with you : Tools & Equipment,
- The Competition organizer will provide

**Backwash Products** 

**Styling Products** 

**Colouring Products** 

PPE (Gloves & Aprons)

All Tuition Heads

**Tripods** 

Workstations

**Trollys** 

Mirrors

Power

NB – Cutting stools WILL NOT be provided or available

- Any competitor who wishes to leave the area during the competition must seek the permission of the competition organizers or lead judge.
- If there is a power stoppage, breakdown of machinery or accident, the competitors must act according to the instructions of the competition organizers.
- Competitors are expected to comply with the host venue rules and regulations.
- Between tasks competitors will wait in the designated area until directed to their next task by a judge.
- L'Oreal Professionnel will provide accommodation for all Competitors at the Live Finals from the Wednesday to the Sunday. You may be required to share hotel rooms with your fellow competitors, single rooms will only be allocated in exceptional circumstances
- You must vacate the hotel by 11am on the Sunday
- Breakfast & Lunch will be provided, you will need to arrange you own evening meal
- L'Oreal Professionnel will cover the cost of Bed & Breakfast, you must settle any outstanding Bar or Meal Bills before you leave the hotel.





# **Beyond the National Finals:**

The World Skills UK Hairdressing Competitions national finals also form part of the selection process for WorldSkills International competitions ( World Skills & Euro Skills )

Training managers will be onsite during the competition, monitoring the performance of those who are age eligible and who show the highest skills, passion, and drive to compete could be invited to be part of the UK Squad to train for the World Skills & EuroSkills competitions.

Further details of the international competitions including eligibility criteria can be found on the WorldSkills International website www.worldskills.org You will be notified if you are age eligible.

Those who are not eligible for Squad Selection may still join the Skills Champions programme, which allows continued involvement, including the opportunity to work with WorldSkills UK and visit schools, colleges, and events to inspire the next generations, and even be part of the World Skills UK Hairdressing Judging Team.

Get inspired and become a part of Team UK today!











# **Contact Details:**

This competition is managed, and organised, by

All data provided by yourselves, will be treated fully in line with our Data Privacy policy as laid out in page 12

**Organising Partner Lead Contact** 

Richard Howell Email –

richard.howell@loreal.com Tel -

07771 607446

For technical advice about the competition, please contact Richard Howell:

Email: richard.howell@loreal.com

For details and to Purchase Tuition Heads, contact Banbury Postiche

Email – <u>nick.allen@banburypostiche.co.uk</u>

Web - www.banburypostiche.co.uk

Tel - 01295 757400

For general information about competitions, please contact the WorldSkills UK contact centre:

Free phone: 0800 612 0742

Email: enquiries@worldskillsuk.org Web: www.worldskillsuk.org



https://www.facebook.com/ukhairdressingcompetition/



**#WSUKHAIRCOMP** 





# **Data Privacy Policy:**

# L'ORÉAL (UK) LIMITED PRIVACY POLICY FOR EVENT ATTENDEES

#### Purposes of this Privacy Policy

#### Respect your privacy and your data

L'Oréal's ambition is to be an exemplary *corporate citizen* and help build a better world. We place great value on honesty and clarity, and we are committed to building a strong and lasting relationship with our partners based on mutual trust and interest. Part of this commitment means protecting and respecting your privacy as well as your personal data. This is why we set out "Our Privacy Promise" and our full Privacy Policy below.

#### **OUR PRIVACY PROMISE**

- 1) We respect your privacy and your choices.
- 2) We make sure that privacy and security are embedded in everything we do.
- 3) We do not send you marketing communications unless you have asked us to. You can change your mind at any time.
- 4) We never offer or sell your data.
- 5) We are committed to keeping your data safe and secure. This includes only working with trusted partners.
- 6) We are committed to being open and transparent about how we use your personal data.
- 7) We do not use your personal data in ways that we have not told you about.
- 8) We respect your rights, and always try to accommodate your requests as far as is possible, in line with our own legal and operational responsibilities.

For more information about our privacy practices, below we set out the types of personal data that we might collect or hold about you, how we use it, who we shared it with, how we protect is and keep it secure, and your rights around your personal data.

When you provide us with personal data and/or when we collect or generate data about you with our tools, we undertake to process them in accordance with this Privacy Policy.

#### 2. Who we are and who is Concerned about this Policy?

This Privacy Policy applies to all attendees at events (such as meetings, shows, exhibitions etc.) organised by L'Oréal (UK) Limited. When we say "L'Oréal", "us", "our" or "we", this is who we are referring to.

Who is the data controller?

L'Oréal (UK) Limited 255 Hammersmith Road London, W6 8AZ

L'Oréal is responsible for the personal data that you share with us and is the "data controller" for the purposes of applicable data protection laws.

#### Who does this Privacy Policy relate to?

This Privacy Policy applies to all participants who attend an event organised by L'Oréal. Participants include, for example:

- Professionals or partners; and
- Non-L'Oréal employees, interns or temporary workers or apprentices.





#### 3. What is Personal Data & Data Processing?

The Privacy Policy applies to all personal data collected, generated and otherwise processed by L'Oréal in relation to an event it has organised.

- The term "personal data" refers to any information that may identify you directly or indirectly.
  - Personal data that can identify you directly include:
    - Your name and surname:
    - Your email/postal address/phone number;
    - Your username;
    - Your birthday;
    - Your picture;
    - Content you create;
    - Your financial information; and
    - Information relating to your education and your career.
  - Personal data that can identify you indirectly include:
    - Your IP address,
    - The MAC address of your mobile devices,

#### What is a Data Processing?

It is any operation performed on personal data such as collecting, recording, hosting, sending, organising, structuring, storing, keeping/retaining, adapting/modifying, retrieving, consulting/access, using, disclosing by transmission or otherwise making available, alignment or combination, restriction, erasing/deleting etc.

#### What personal data do we collect from you and how do we use it?

#### How do we collect, generate or receive your personal data?

- We may collect or receive your personal data directly **from you**, through for example, one of the following means:
  - Our information system, via the use of our webmail;
  - Our extranet/intranet;
  - The applications and software that you use;
  - The badging system;
  - The CCTV system;
  - The forms or questionnaires that you fill-in; and/or
  - The social networks or any other tool made available.
- In other cases we collect your personal data ourselves (e.g. when CCTV system or badging system is implemented or the data generated by the tools we use as part of the management of the event).
- When we collect personal data from you, we identify the *required fields* with an asterisk. Some of the personal data we require from you is mandatory for example:
  - To assist in the organisation of the event you are attending (e.g. knowing that you are attending);
  - To respond to a request you may have made (e.g. to send you an information, to validate your registration/subscription to a service, to make catering arrangements);
  - To comply with legal obligations.

Failing to provide the required information may have consequences on the performance of the services and tools that we provide you or that are available.





Under no circumstances will we collect your personal data via tools that you are not aware of.

In the event that your personal/professional situation changes and that requires a modification of your personal data, you must let us know by contacting us at <a href="MyPersonalDataUKI@loreal.com">MyPersonalDataUKI@loreal.com</a>, or applicable method we described to you during the event.

#### Table summarizing the purposes, data processed, grounds of the processing and retention period

The table below provides detailed information relating to the following items:

#### In what context is your personal data collected?

This column explains what activity or scenario you are involved in when we use or collect your personal data. For example, the type of event you are participating in.

What personal data may we hold about you?

This column explains what types of personal data we may collect when you take part in a particular activity.

How and why do we use your personal data?

This column explains what we do with your personal data, and the purposes for collecting and using it.

What is our legal basis for using your personal data?

Whenever we use your personal data, we will have a legal basis to do this. For example, you have asked us to provide a service, you have given us your consent, we have a legitimate interest in using your personal data. The legal basis for the processing of your personal data can be:

- **1. Your consent** This applies where you provide your personal data and specifically consent to us using it to provide you with a specific service, for example, so that:
  - a. you can receive marketing communications from us. If you later ask us to stop sending you marketing communications, we need to keep some of your personal data on a suppression list so that we can make sure we do not contact you again. This is a legal obligation; and
  - b. we can store certain cookies on your device. We may place targeted advertising cookies (these allow us to tailor services we offer, specifically to you), analytical cookies (these measure your interaction with our site so we can make improvements) on your device
- 2. The performance of a contract This applies where you provide us with your personal data in order for us to provide you with a service (e.g. you request a place at an event we are holding).
- **3. Our legitimate interests** –This applies where you provide us with your personal data and we use it to:
  - a. *improve our products and services*. By providing us with your personal data, we are able to better understand your needs and expectations when it comes to the products and services we offer. This understanding means we can improve our products and services so they match your needs. This might involve performing analytics on how you use our products, services, and websites/apps/devices, or trying out new functions which we think you might like based on what we know about you.
  - b. better engage with you. Where you provide us with your personal data, we may use it to encourage you to be more actively engaged with our products and brands and increase your overall brand engagement and awareness. One way we do this is by tailoring the marketing communications we send you so that you receive the information most relevant to you.
  - c. *prevent fraud*. Where you provide us with your personal data, it means we can action any payment you make when you purchase any of our products and/or services, and importantly, check that your payment is free from fraud.
- **4. To comply with a legal obligation** This is where you provide us with your personal data which we need to keep for our legal reasons (e.g. when you make a purchase we need to keep your transaction information to comply with our tax and financial reporting obligations
- 5. To protect the vital interests of an individual This is where we use your personal data to protect you (or someone else) where there is evidence of danger to your (or someone else's) health and/or safety.





In what context is your personal data collected?	What personal data may we hold about you?	How and why do we use your personal data?	What is our legal basis for using your personal data?
Event Management (Logistics/Administration)	Attendee information for example:  Name; Email address; Mobile Number; Dietary information. Tutor contact College / Salon address & Telephone Number	To manage your attendance at the event.	The performance of a contract – so you may attend the event you have selected.
PR	Attendee information for example:  Name; Email address; Image; and Feedback, video, text or other content created by the attendee.	To manage the content created and publish it for advertising purposes.	Our legitimate interests in: (i) promoting the event; (ii) better engaging with you and future attendees; and (iii) improving/promoting our products and/or services.

#### 6. Automated Individual decision making & profiling

#### Automated individual decision-making

Automated decision making means the ability to make decisions using technology, without human involvement.

L'Oréal does not use automated systems for individual decision-making.

#### Profiling

This means automatically processing personal data to evaluate certain personal aspects about an individual, in particular to analyse or predict aspects concerning performance at work, economic situation, health, personal preferences, interests, reliability, behaviour, location or movements.

Where you provide us with content (feedback, text, images etc.) during events, or we send or display personalised communications or content to you, we may use some profiling techniques. This means that we may collect personal data about you in the different scenarios mentioned in the table above, and use this data to analyse, evaluate, or predict your personal preferences, interests, behaviour and/or location. Based on our analysis, we then send or display communications and/or content specifically tailored to your interests and needs.

You may have the right to object at any time to the use of your personal data for "profiling". Please see "Your Rights and Choices" section below.

#### 7. Who can access to your personal data?

Firstly, we want to be clear that we do not sell your personal data.

#### We may share your personal data within the L'Oréal Group.

Depending on the purpose for which your personal data is processed, any member of the L'Oréal's organisation staff of the event, may have access to your personal data, provided that:

- They need to have access to your personal data;
- If possible, your personal data is in a pseudonymised form (not allowing any direct identification); and





- It is necessary as part of your participation process within L'Oréal, or to meet our legal obligations, to prevent fraud and/or to secure our tools, for reasons of physical security, or after having obtained your consent to do so.

This means that we may communicate your personal data to our holding company, L'Oréal S.A., and its subsidiaries worldwide.

#### We decide who has access to your personal data

Your personal data is only available to people and employees who need to access it as part of their duties within L'Oréal (e.g. the organisation team of the event), as well as the trusted third parties we work with. Access rights have been defined internally for this purpose.

#### Your personal data may also be processed on our behalf by trusted service providers.

We may share your personal data with some of our service providers who perform a range of business operations on our behalf, including those that are located outside your country. In this case, L'Oréal imposes strong commitments to these service providers regarding the processing, confidentiality and security measures regarding your personal data that these service providers have access to. Thus, we only provide them with your personal data it is necessary for them to have to perform the services they have been assigned, and we require that they do not use your personal data for any other purposes.

As part of this, your personal data may be shared with, for example:

- third parties that provide us with Saas solutions and tools to organise your participation to events, trainings, games, or to manage the services you have opted to receive;
- third parties that assist and help us in providing IT services, such as platform providers, hosting services, maintenance and technical assistance services for our databases as well as for our software and applications that may contain data relating to you (these providers may sometimes require access to your personal data to perform the requested tasks);
- third parties that provide us with administrative services, such as file archiving; and/or
- third parties that help us to ensure the security and monitoring of our premises.

#### We may also disclose your personal data to third parties in certain specific situations:

- If we are obliged to disclose or share your personal data to comply with a legal obligation, a court or administrative order or decision, or to protect the rights, property or safety of L'Oréal, its customers or employees;
- If you have given your consent to do so; and/or
- If the law allows us to do so.

#### How long do we retain your personal data?

- We retain your personal data only for the period necessary to achieve the purpose for which we hold it, to meet to your needs or to fulfil our legal obligations. Generally, most of your personal data is retained for the duration of the event and its consequences.
- When we do not need to use you personal data we delete it from our systems and files or anonymise it so that you can no longer be identified.
- We may retain certain aspects of your personal data in order to fulfill our legal or regulatory obligations and to allow us to exercise our rights (e.g. filing a claim before the courts) or for statistical or historical purposes.
- We may fully anonymise your personal data and use it to generate statistics and other type of reports.

#### Where do we store your personal data and what security measures are implemented to protect it?

#### Location of your personal data:

The personal data that we collect from you may be transferred to, accessed in, and stored at, a destination outside the European Economic Area ("EEA"). It may also be processed by staff operating outside the EEA who work for us or for one of our service providers.





Where L'Oréal transfers personal data outside of the EEA, this will be done in a secure and lawful way. As some countries may not have laws governing the use and transfer of personal data, we will take steps to make sure that third parties adhere to the commitments set out in this Privacy Policy. These steps may include reviewing third parties' privacy and security standards, and/or entering into appropriate contracts (on the basis of the template adopted by the EU Commission and available via its <a href="https://example.com/homepage">https://example.com/homepage</a>).

For further information, please contact us as per the "Contact Us" section below.

#### Security measures implemented

- We take all reasonable measures regarding the nature of your personal data and the risks incurred by its processing, to preserve the security of your personal data and, in particular, to prevent it from being distorted, damaged, or accessed by unauthorised third parties.
- In addition, we require third party service providers who have access to your personal data on our behalf, through an agreement, to commit to the same obligations.

As no transmission of information via the internet is completely secure, we cannot guarantee the security of your personal data transmitted to us via the internet. Any transmission is therefore at your own risk.

#### .0. Your rights and your choices

#### L'Oréal respects your right to privacy: it is important that you control your personal data. You have the following rights:

- **To be informed:** You have the right to be provided with clear, transparent and easily understandable information about how we use your personal data, and your rights. This is why we are providing you with the information in this Privacy Policy.
- Accessing and obtaining a copy: You have the right to access, and receive a copy of, any personal data we hold about you (subject to certain restrictions). In exceptional circumstances we may charge a reasonable fee for providing such access but only where permitted by law.
- **Right to rectify:** You have the right to access, and receive a copy of, any personal data we hold about you (subject to certain restrictions). In exceptional circumstances we may charge a reasonable fee for providing such access but only where permitted by law.
- Right to erasure and right to be forgotten: In some cases, you have the right to have your personal data erased or deleted. Note this is not an absolute right, as we may have legal or legitimate grounds for retaining your personal data.
- Right to direct marketing, including profiling, and any processing based on our legitimate interests: You can unsubscribe or opt out of our direct marketing communication at any time. The easiest way to do this is by clicking on the "unsubscribe" link in any email or communication we send you. In circumstances where you have the right to object to profiling or any processing based on our legitimate interests, you should contact us using the details below.
- Right to withdraw your consent at any time for processing based on consent: You can withdraw your consent to our processing of your personal data when such processing is based on consent. Where you withdraw your consent, this does not affect the lawfulness of our processing before your withdrawal. Please see the table in section "How and why do we use your personal data?" specifically the column "What is our legal basis for processing your personal data?" to see where/when our processing is based on consent.
- Right to object to processing based on legitimate interests: You may object at any time to our processing of your personal data when such processing is based on our legitimate interests. Please see the table in section "How and why do we use your personal data?" specifically the column "What is our legal basis for processing your personal data?" to see where/when our processing is based on legitimate interests.
- Right not to be subject to a decision based solely on automated decision-making: Where we use your personal data to make an automated decision about you (please see "Automated Decision Making" above for examples), you have the right to object to our decision. Your right does not apply if: (i) you gave us your explicit consent to use your personal data to make our decision; (ii) we are allowed by law to make our decision; or (iii) our automated decision was necessary to enable us to enter into a contract with you.





- File a complaint before a supervisory authority: You have the right to contact the data protection authority of your country in order to lodge a complaint against our data protection and privacy practices. Do not hesitate to contact us at the details below before lodging any complaint with the competent data protection authority as we will always seek to resolve your complaint in the first instance.
- \* Right to data portability: You have the right to move, copy or transfer personal data from our database to another. This only applies to personal data that you have provided, where processing is based on a contract or your consent, and the processing is carried out by automated means. Please see the table in section "How and why do we use your personal data?" specifically the column "What is our legal basis for processing your personal data?" to see where/when our processing is based on consent or the performance of a contract.
- Right to restriction of processing: This right means that our processing of your personal data is restricted, so we can store it, but not use nor process it further. It applies in the following limited circumstances set out in the General Data Protection Regulation:
  - the accuracy of the personal data is contested by you, for a period enabling L'Oréal to verify the accuracy of the personal data;
  - the processing is unlawful and you object the erasure of your personal data and request L'Oréal restricts the ways in which it processes your personal data;
  - L'Oréal no longer needs your personal data for the purposes of its processing, but you require the personal data for the establishment, exercise or defence of legal claims;
  - You object to L'Oréal's processing of your personal data based L'Oréal's legitimate interests, pending the verification whether the L'Oréal's legitimate grounds override your rights and freedoms.

To exercise each of the rights listed above, please contact us at the contact details below. We may ask you to prove your identity and provide additional information about your request before processing your request.

#### 1. Contact us

If you have any questions or concerns about how we treat and use your personal data, or would like to exercise any of your rights above, please contact us at MyPersonalDataUKI@loreal.com or by writing to us at:

Data Protection Officer L'Oréal (UK) Limited 255 Hammersmith Road London W6 8AZ

If you would like to get in touch with our Data Protection Officer, please contact us at <a href="mailto:dpofficeruki@loreal.com">dpofficeruki@loreal.com</a>.